

Thermopiles for temperature measurement and gas detection





91 Boylston Street, Brookline, MA 02445 www.boselec.com | shop.boselec.com | boselec@boselec.com 617-566-3821

Thermopile Infrared Sensors

Heimann Sensor offers a wide range of thermopile sensors for non-contact temperature measurements and gas detection. Thermopiles consist of many thermocouples that are usually connected in series. They generate a small electric voltage when exposed to infrared (IR) radiation or heat. We produce sensor chips in different sizes. Small sensor chips like 0.6x0.6 mm² and 0.76x0.76 mm² are best for remote temperature measurements due to their optimized performance-cost ratio. The bigger chips like 1.2x1.2 mm² or even 2.1x2.1 mm² are ideally suited for gas detection. They provide enough signal to measure even high gas concentrations.

Besides single element sensors in various packages from SMD to small TO-46 and TO-39, we also produce sensors with two or four elements for gas concentration measurements.

All TO-packaged sensors can be equipped with a lens to reduce the field of view (FOV) to measure from larger distances or to provide a smaller measurement spot for more accurate temperature detection.

If you are looking for thermopile sensors with integrated signal conditioning, you might want to check out our thermopile modules.

Thermopile Infrared Sensor Modules

Heimann Sensor's thermopile modules consist of a thermopile sensor or thermopile array with an integrated ASIC for signal conditioning. The ASIC amplifies the small sensor's voltage and provides either an analog or a digital output. In the case of an analog output, you receive the amplified sensor voltage value. In the case of a digital output, it is possible to select between voltage and temperature value.

All modules have an integrated linear temperature reference voltage. This voltage (in the analog case) or voltage value (in the digital case) can be obtained from a separate output channel.



www.boselec.com | boselec@boselec.com | 617.566.3821

Heimann Thermopiles - how to select

 $Need \ to \ decide \ on \ ACTIVE \ AREA, NUMBER \ OF \ ELEMENTS, PACKAGE, AND \ FILTER/WINDOW. OPTIONALLY \ add \ AMPLIFICATION \ (inside \ package \ or \ outside) \ and \ OPTICS \ (lens, mirror)$

	Active Area				
	CODE >>	1	2	3	1C
	AREA mm ² (rectagular)	AREA mm ² (rectagular) 0.61×0.61 1.2×1.2		2.1x2.1	0.85x0.85
S		small, low cost	large, high signal	largest, higher signal, higher cost	midsize
Chip		used for temp sensing usually	used for gas sensing usually	used for gas sensing usually	temp or gas

Active area = area of highest absorption. Heimann's main advantage over competitors is small thermal time constant. The heat capacity of Heimann elements is small, which makes them fast.

Number of elements single, dual and quad are standard. 3x3, 1x8 and 1x16 available as engineering samples CODE: second digit n1 = 100 kOhm thermistor; n2 = 30 kOhm thermistor

Spectral Response		A variety of filters are stocked	
Filters are chosen dependi	ng on the application		
Application		Filter	
Temp measurement, short	distance to target		5.5 micron LWP
Temp measurement, when	distance to target makes a	tmospheric absorption significant	8 to 14 micron BP
	Gas	filter ctr_wl/HPBW (standard)	Also Available
	CO2	4.26/0.18 or 0.09	4.43/0.06 (band edge)
Gas sensing	CO	4.64/0.18	
Gas sensing	HC HC	3.4/0.19	and per customer specification
	Reference	3.91/0.09	and per customer specification
	others	customer specified	
	uncoated windows	uncoated Si, CaF, sapphire - yet might not alwa	ys be in stock for all window sizes

Sensor Packages				
Code		Туре	Comment	
HCM	С	Surface mount with ASIC	one or two channels	
HID	Е	TO-39 with ASIC and Digital Output Voltage	one or two channels	
HIM	J	TO-46 with ASIC	one channel	
HIS	various	TO-39 with ASIC	one channel	
HTS	A		2.5 mm dia aperture	
HTS	В		3.8 mm dia aperture	
HTS	C		3.5x3.5 mm aperture; not encouraged	
HTS	D	TO-5 (TO-39)	customized product	
HTS	I		internal FOV aperture	
HTS	Е		Dual aperture	
HTS	Q		Quad aperture	
HMS	M	TO-18 (TO-46)	with lens f=3mm	
HMS	J / K	TO-18 (TO-46) Mini	J with tab, K no tab, "1" or "1C" or 2 chip only	
HMS Z		Baby	no tab, "1" chip only	

Sensor Modules	with electronics Code	customers can get the timing and protocol requirements for re-programming		
HTIA (typical application is temp measurement)		PCB type with chip-on-board, TO39 cap	Analog single channel ASIC with EEPROM adjusted to customer requirements	
	В	external mirror optics		
	С	cap aperture 2.5mm dia, filter type typ. F5.5		
D		internal mirror optics, typ. F5.5		
	E	lens optics focal length 4.4mm, typ. F5.5		
HIS 6PIN (typical apli measure	1 0	TO39 housing	Single channel ASIC with EEPROM adjusted to customer requirements	
	С	cap aperture 2.5mm dia, filter type typ. F5.5		
	Е	lens optics focal length 3mm or 4.4mm		
HIS 4PIN (typical application is gas measurement)		TO39 housing	Single channel ASIC with EEPROM max. amplification pref. for gas detection	
A		cap aperture 2.5mm dia, filter type typically ga	as, typically chip type 2	

Packages



91 Boylston St, Brookline MA 02445 USA (800)347-5445 or (617)566-3821 boselec@boselec.com www.boselec.com

Target Gas (comment)	Center Wavelength (nm)	Half Power Bandwidth (nm)	
CH ₄	3300	160	
НС	3375	190	
CO ₂ (0 to 5000 ppm)	4260	180	
CO ₂ (1000 ppm to 10%)	4300	110	
CO ₂ (1% to 100%)	4430	60	
СО	4640	180	
NO	5300	180	
Reference (clear)	3910	90	

7/22/2020 Filters.xlsx

Thermopile Infrared Sensors

Heimann Sensor offers a wide range of thermopile sensors for non-contact temperature measurements and gas detection. Thermopiles consist of many thermocouples that are usually connected in series. They generate a small electric voltage when exposed to infrared (IR) radiation or heat. We produce sensor chips in different sizes. Small sensor chips like 0.6x0.6 mm² and 0.76x0.76 mm² are best for remote temperature measurements due to their optimized performance-cost ratio. The bigger chips like 1.2x1.2 mm² or even 2.1x2.1 mm² are ideally suited for gas detection. They provide enough signal to measure even high gas concentrations.

Besides single element sensors in various packages from SMD to small TO-46 and TO-39, we also produce sensors with two or four elements for gas concentration measurements.

All TO-packaged sensors can be equipped with a lens to reduce the field of view (FOV) to measure from larger distances or to provide a smaller measurement spot for more accurate temperature detection.

If you are looking for thermopile sensors with integrated signal conditioning, you might want to check out our thermopile modules.







HCS C-Series

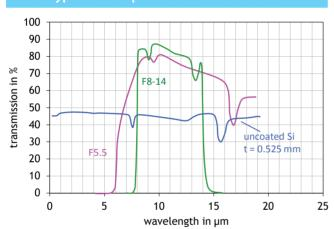
Single SMD Thermopile Sensor

The HCS C-Series provides a single thermopile sensor with application specific optical filter. It comes in a leadless ceramic package with a small footprint of 3.8x3.8mm² and a low thickness of 1.45mm. The device includes a selectable thermopile chip an an optional thermistor providing a temperature reference.

The sensor can be equipped with a large variety of optical filters depending on the targeted application. A broad band filter ensures a high signal for temperature measurements. A narrow band filter can be used for gas concentration measurements.

The module has a large operating range from -40°C to 120°C.

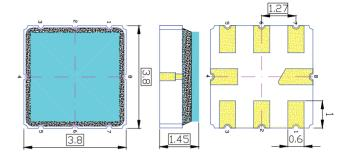
Filter Types for Temperature Measurements



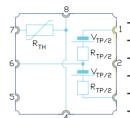
Filter Types for Gas Analysis (General List)

Gas	CWL / nm	HPBW / nm	Filter
CH ₄	3300	160	F3.30/160
нс	3375	190	F3.375/190
CO ₂	4260	180	F4.26/180
CO ₂	4300	110	F4.30/110
CO ₂	4430	60	F4.43/60
со	4640	180	F4.64/180
со	4640	90	F4.64/90
N ₂ O	4530	85	F4.53/85
NO	5300	180	F5.30/180
(Reference)	3910	90	F3.91/90

Dimensions



PIN-Configuration



	Pin No. Symbol		Description	
1	1	TP-	Thermopile minus	
	3	TP+	Thermopile plus	
2 .	4/8	TH	Thermistor 1 (ground layer)	
	6	TPO	Thermopile central tapping	
	7	TH	Thermistor 2	

Characteristics

	HCS C11	HCS C1c1	HCS C21	Unit
Element size	0.61 ²	0.76 ²	1.2 ²	mm²
Voltage responsea)	22	30	63	V mm²/W
Sensitivity ^{a)}	58	52	44	V/W
T/C of sensitivity ^{b)}	00.2	00.2	00.2	% / K
Resistance R _{TP} ^{b)}	86	75	84	kOhm
TC of resistance R _{TP} ^{b)}	0.02	0.02	0.02	% / K
Noise ^{b)}	38	35	37	nV / Hz ^{1/2}
Detectivity ^{a),b)}	0.9·108	1.1.108	1.4·10 ⁸	cm Hz½/W
Time constant	5	8	10	ms
Thermistor reference ^{b)}	100	100	100	kOhm
Temp. coeff. of thermistor ^{c)}	3940	3940	3940	К
Field of view		120		0
Operating temperature		-20 120		°C
Storage temperature	_	-40 120		°C

a) Without filter, $T_{obj} = 100^{\circ}\text{C}$, DC b) At $T_{amb} = 25^{\circ}\text{C}$ c) 25°C , 50°C

E.g.: HCS C1c1 F5.5

Ordering Information

HCS Heimann Ceramic Sensor

C SMD package 1, 1c, 2 Thermopile chip

1, 0 1 = with thermistor, 0 = no thermistor

Fx Application specific filter

Customer Support

Phone +49 6123 6050 30 Fax +49 6123 6050 39

Internet





HMS M-Series

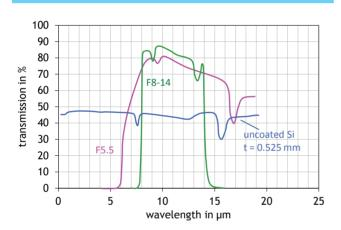
Thermopile Sensors for Remote Temperature Measurements

The HMS M-Series provides an integrated lens in a small TO-46 transistor housing which is ideally suited for narrow fields of view with small measurement spots. This allows accurate temperature measurements at greater distances.

The HMS M-Series thermopile sensors feature high sensitivity, a small temperature coefficient of sensitivity and high reproducibility and reliability.

The smallest thermopile chip TP1 is well suited for temperature measurements which require a precise measuring spot, whereas the thermopile chip type TP2 is optimized for higher voltage signals.

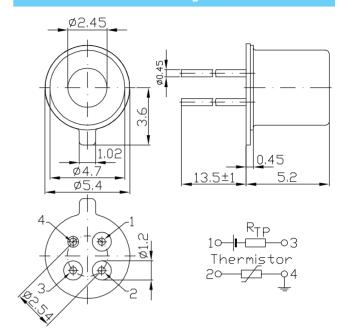
Filter Options



Field-of-View

Sensor	M11 L3.0	M1c1 L3.0	M21 L3.0	M21 L2.1
Field of View	12°	14°	16°	28°

Dimensions and PIN-Configuration



Characteristics				
	HTS M11	HTS M1c1	HTS M21	Unit
Element size	0.61 ²	0.76 ²	1.2 ²	mm²
Voltage responsea)	22	30	63	V mm²/W
Sensitivity ^{a)}	58	52	44	V/W
Resistance R _{TP} ^{b)}	86	75	84	kOhm
TC of resistance R _{TP} ^{b)}	0.02	0.02	0.02	% / K
Noise ^{b)}	38	35	37	nV / Hz ^{1/2}
Detectivity ^{a),b)}	0.9·108	1.1.108	1.4·10 ⁸	cm Hz ^½ /W
Time constant	<5	8	10	ms
Thermistor reference ^{b)}	100	100	100	kOhm
Temp. coeff. of thermistor ^{c)}	3940	3940	3940	К
Operating temperature		-20 120		°C
Storage temperature		-40 120		°C
·				

a) Without filter, T_{obj} = 100°C, DC b) At T_{amb} = 25°C c) 25°C, 50°C

HMS M21 L3.0 F5.5

Ordering Information

HMS Heimann Miniature Sensor

M Package type (TO-46 with lens)

1, 1C, 2 Thermopile chip

1, 0 Thermistor $100k\Omega$, no thermistor

Lx Lens type (focal length)

Fx Filter type

Customer Support

Phone +49 6123 6050 30 Fax +49 6123 6050 39 Internet





HMS P-Series

Heat Shock Compensating Miniature Thermopile Sensors for Temperature Measurements

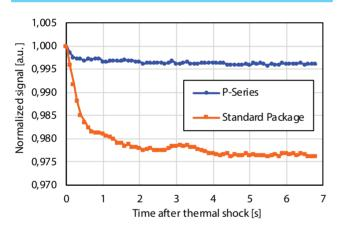
The HMS P-Series offers CMOS compatible thermopile sensor chips in a TO-46 housing with lower heat shock response to external temperature changes by factor 5 compared to our standard HMS J- and K-Series sensors.

This allows highly accurate, reproducible and reliable measurements even under instable ambient conditions.

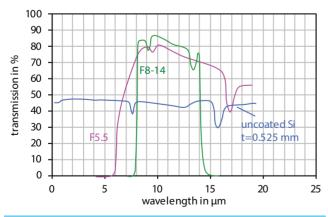
They feature a 50% higher sensitivity and a small temperature coefficient of sensitivity resulting in an improved temperature measurement performance.

Different available filters offer additional design flexibility and allow to customize the sensor according to your requirements.

Heat Shock Response



Filter Types for Temperature Measurements



Ordering Information

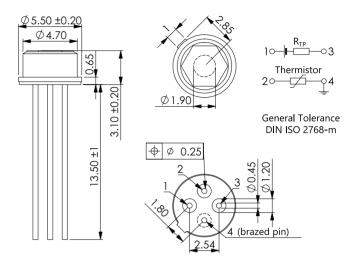
HMS Heimann miniature thermopile sensor

P Low Heat Shock – TO-46 1, 1c, 2 Thermopile Chip Size

1, 0 Thermistor $100k\Omega$, no thermistor

Fx Filter type

Dimensions

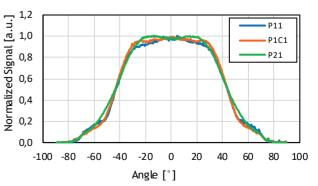


Characteristics

	HMS P11	HMS P1c1	HMS P21	Unit
Element size	0.61 ²	0.76 ²	1.2 ²	mm²
Voltage responsea)	22	30	63	V mm²/W
Sensitivity ^{a)}	77	68	55	V/W
Resistance R _{TP} ^{b)}	86	75	84	kOhm
TC of resistance R _{TP} ^{b)}	0.02	0.02	0.02	% / K
Noise ^{b)}	38	35	37	nV / Hz ^{1/2}
Detectivity ^{a),b)}	0.84·108	1.0.108	1.4·10 ⁸	cm Hz ^½ /W
Time constant	<5	10	10	ms
Thermistor reference ^{b)}	100	100	100	kOhm
Field of view ^{d)}	87	87	87	0
Temp. coeff. of thermistor ^{c)}	3940	3940	3940	К
Operating temperature		-20 120		°C
Storage temperature		-40 120		°C

a) Without filter, $T_{obj} = 100$ °C, DC b) At $T_{amb} = 25$ °C c) 25°C, 50°C d) Deg at 50% signal level

Field of View



Modifications reserved Rev.01 / 21.02.2021

Maria-Reiche-Str. 1 01109 Dresden, Germany Customer Support Phone +49 6123 6050 30

Fax +49 6123 6050 39

Internet





HMS Series

Miniature Thermopile Sensors for Remote Temperature Measurement and Gas Analysis

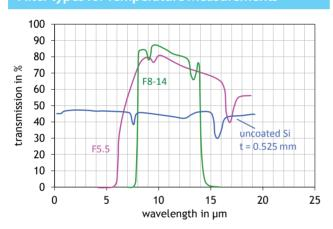
The HMS Series offers CMOS compatible thermopile sensor chips in TO-46 and even smaller transistor housings.

They feature high sensitivity, small temperature coefficient of sensitivity and high reproducibility and reliability.

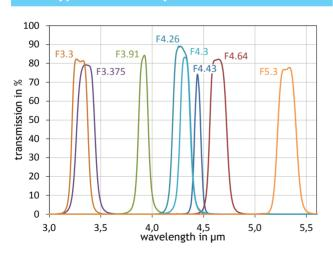
The small package sizes allow applications in which sensor mounting is a critical parameter. Especially the HMS Z11 sensor opens new design and application possibilities.

The small TP1 thermopile chip is best for temperature measurements with a precise measuring spot, whereas the TP2 thermopile chip provides higher voltage signal.

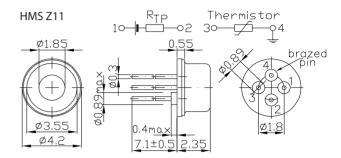
Filter types for Temperature Measurements

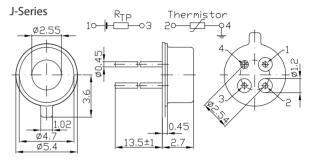


Filter types for Gas Analysis



Dimensions





Characteristics

	HMS Z11	HMS J11	HMS J1c1 K1c1*	HMS J21	Unit
Element size	0.61 ²	0.61 ²	0.762	1.2 ²	mm²
Voltage responsea)	22	22	30	63	Vmm²/W
Sensitivity ^{a)}	58	58	52	44	V/W
Resistance R _{TP} ^{b)}	86	86	75	84	kOhm
TC of resistance R _{TP} ^{b)}	0.02	0.02	0.02	0.02	% / K
Noise ^{b)}	38	38	35	37	nV / Hz ^{1/2}
Detectivity ^{a),b)}	0.9·10 ⁸	0.9·108	1.1·10 ⁸	1.4·10 ⁸	cm Hz½/W
Time constant	<5	<5	8	10	ms
Thermistor reference ^{b)}	100	100	100	100	kOhm
Temp. coeff. of ther- mistor ^{c)}	3940	3940	3940	3940	K
Field of view ^{d)}	95	120	120	120	0
Operating temperature		°C			
Storage temperature		-40	120		°C

a) Without filter, T_{obj} = 100°C, DC b) At T_{amb} = 25°C *same as J1c1, without orientation nose

E.g.:

c) 25°C, 50°C d) deg at 50% signal level

Filter-Selection-Guide

HMS Z11 F5.5

HMS J21 F4.26/180

Gas	- (ref)	CO ₂	нс	со	NO
Filter	F3.91/90	F4.26/180	F3.3/160	F4.64/180	F5.3/180
(CWL/HPBW in µm/nm)		F4.30/110	F3.375/190		
,		F4.43/60			

Ordering Information

HMS Heimann miniature thermopile sensor

J, K, Z Package type (TO-46, μ-TO)

1, 1c, 2 Thermopile chip

1, 0 Thermistor $100k\Omega$, no thermistor

Fx Filter type

Customer Support

Phone +49 6123 6050 30 Fax +49 6123 6050 39

Internet





HTS Series

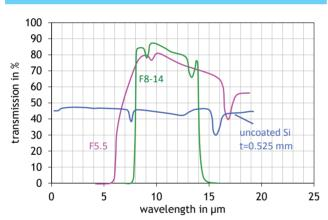
Thermopile Sensors for Remote Temperature Measurement and Gas Analysis

The HTS Series consists of a thermopile sensor chip in a TO-39 transistor housing and features high sensitivity, reproducibility and reliability as well as a small temperature coefficient of sensitivity.

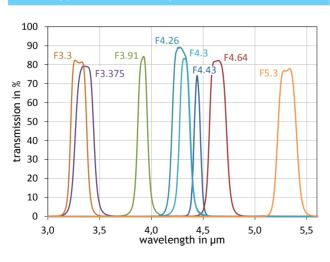
The smallest thermopile chip TP1 is well suited for temperature measurements which require a precise measuring spot whereas the thermopile chip type TP3 is optimized for highest signal outputs.

Additionally, Heimann Sensor can offer integrated thermopile sensors (HIS series) combining a thermopile sensor chip with an ASIC in a TO-39 housing.

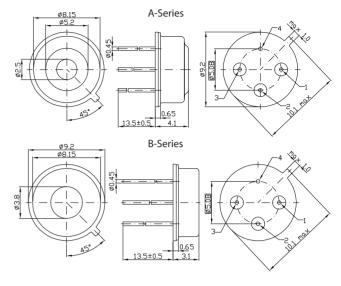
Filter Types for Temperature Measurements



Filter Types for Gas Analysis



Dimensions and PIN-Configuration



PIN-Configuration:	, R _{TP}	Thermistor
PIN-Configuration:	1 0 0 3	20-54

CI	ıaı	rac	ιte	ris	TIC	S

	HTS A11	HTS A1c1	HTS A21 B21	HTS A31 B31	Unit
Element size	0.61 ²	0.76 ²	1.2 ²	2.1 ²	mm²
Voltage response ^{a)}	22	30	63	115	V mm²/ W
Sensitivity ^{a)}	58	52	44	26	V/W
Resistance R _{TP} ^{b)}	86	75	84	88	kOhm
TC of resistance R _{TP} b)	0.02	0.02	0.02	0.02	% / K
Noise ^{b)}	38	35	37	38	nV / Hz ^{1/2}
Detectivity ^{a),b)}	0.9·10 ⁸	1.1·10 ⁸	1.4·10 ⁸	1.5·10 ⁸	cm Hz½/W
Time constant	< 5	8	10	18	ms
Thermistor reference ^{b)}	100	100	100	100	kOhm
Temp. coeff. of thermistor ^{c)}	3940	3940	3940	3940	K
Field of view (A) ^{d)}	70	70	70	70	0
Field of view (B)d)			100	100	0
Operating temperature	-20 120			°C	
Storage temperature		-40	120		°C

- a) Without filter, T_{obj} = 100°C, DC
- b) At T_{amb} = 25°C c) 25°C, 50°C
- d) Degree at 50% signal level

Filter Selection Guide

Gas	- (ref)	CO₂	нс	со	NO
Filter	F3.91/90	F4.26/180	F3.3/160	F4.64/180	F5.3/180
(CWL/ HPBW in		F4.30/110	F3.375/190		
μm/nm)		F4.43/60			

Modifications reserved Rev.01 / 23.03.2020





HTS L-Series

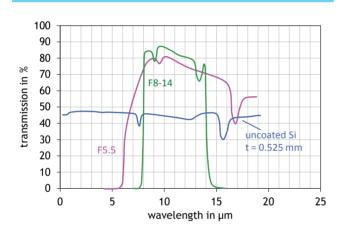
Thermopile Sensors for Remote Temperature Measurements

The HTS L-Series provides an integrated lens in a TO-39 transistor housing which is ideally suited for narrow fields of view with small measurement spots. This allows accurate temperature measurements at greater distances.

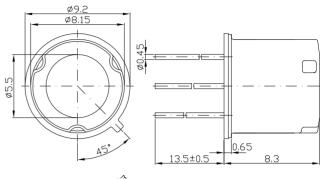
The HTS L-Series thermopile sensors feature high sensitivity, a small temperature coefficient of sensitivity and high reproducibility and reliability.

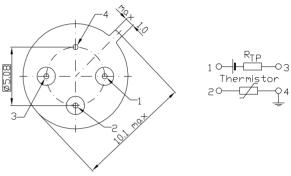
Additionally, Heimann Sensor offers integrated thermopile sensors (HIS series), which combine a thermopile sensor chip with an ASIC in a TO-39 housing.

Filter Options



Dimensions and PIN-Configuration





Characteristics			
	HTS L11	HTS L1c1	Unit
Element size	0.61 ²	0.76 ²	mm²
Voltage responsea)	19	27	V mm²/W
Sensitivity ^{a)}	50	45	V/W
Resistance R _{TP} ^{b)}	86	75	kOhm
TC of resistance R _{TP} ^{b)}	0.02	0.02	% / K
Noise ^{b)}	38	35	nV / Hz ^{1/2}
Detectivity ^{a),b)}	8.0·10 ⁷	9.8·10 ⁷	cm Hz ^½ /W
Time constant	<5	8	ms
Thermistor reference ^{b)}	100	100	kOhm
Temp. coeff. of thermistor ^{c)}	3940	3940	K
Field of view ^{d)}	5	6.5	0
Operating temperature	-20 120		°C
Storage temperature	-40 120		°C

a) Without filter, $T_{obj} = 100$ °C, DC

b) At T_{amb} = 25°C c) 25°C, 50°C

d) Deg at 50% signal level

Ordering Information

HTS Heimann Thermopile Sensor
L Package type (TO-39 with lens)

1, 1C Thermopile chip

1, 2, 0 Thermistor $100k\Omega$, $30k\Omega$, no thermistor

Lx Lens type (focal length)

Fx Filter type

g.: HTS L1C1 L3.0 F5.5

Maria-Reiche-Str. 1 01109 Dresden, Germany Customer Support
Phone +49 6123 6050 30
Fax +49 6123 6050 39

Internet







HTS Multichannel Series

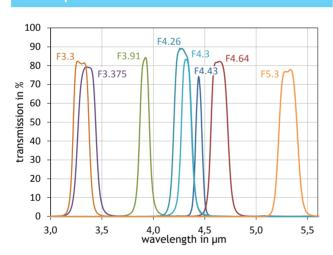
Multichannel Thermopile Sensors for Gas Analysis

The HTS Multichannel Sensors offer 2 or 4 independent sensor elements for multichannel gas concentration measurements in a small TO-39 metal housing.

Typically, one to three channels are equipped with gas specific filters for different center wavelengths (CWL). The other channel serves as a reference and is equipped with a filter with CWL where no absorption occurs.

In general, a broadband filter will result in higher signal outputs. A narrowband filter with low half power bandwidth (HPBW) will allow high measurement accuracy. For customized filters please contact our Heimann customer support.

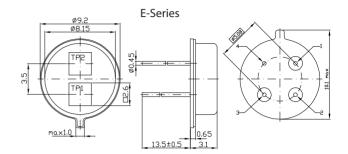
Filter Options

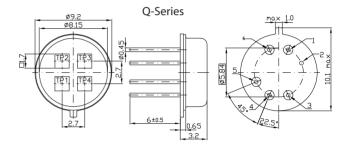


Filter-Selection-Guide

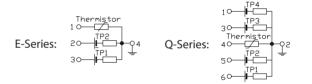
Gas	- (ref)	CO ₂	нс	со	NO
Filter	F3.91/90	F4.26/180	F3.3/160	F4.64/180	F5.3/180
(CWL/HPBW in µm/nm)		F4.30/110	F3.375/190		
,		F4.43/60			

Dimensions





PIN-Configuration



Characteristics				
	HTS Q21	HTS E21	HTS E31	Unit
Number of channels	4	2	2	
Element size	1.2 ²	1.2 ²	2.1 ²	mm²
Voltage responsea)	63	63	115	V mm²/W
Sensitivity ^{a)}	44	44	26	V/W
Resistance R _{TP} ^{b)}	84	84	84	kOhm
TC of resistance R _{TP} ^{b)}	0.02	0.02	0.02	% / K
Noise ^{b)}	37	37	38	nV / Hz ^{1/2}
Detectivity ^{a),b)}	1.4·10 ⁸	1.4·108	1.5·10 ⁸	cm Hz ^½ /W
Time constant	10	10	18	ms
Thermistor reference ^{b)}	100	100	100	kOhm
Temp. coeff. of thermistor ^{c)}	3940	3940	3940	К
Operating temperature		-20 120		°C
Storage temperature		-40 120		°C

a) Without filter, $T_{obj} = 100$ °C, DC b) At $T_{amb} = 25$ °C

HTS E21 F3.91 / F4.26

c) 25°C, 50°C

Ordering Information

HTS Heimann thermopile sensor

Q, E Package type (TO-39) and number of channels (Q=4, E=2)

2, 3 Thermopile chip

1, 2, 0 Thermistor $100k\Omega$, $30k\Omega$, no thermistor

Fx / Fy Filter types

Customer Support

E.g.:

Phone +49 6123 6050 30 Fax +49 6123 6050 39

Internet

HTS Q21 F3.91 / F4.26 / F3.3 / F4.64

Thermopile Infrared Sensor Modules

Heimann Sensor's thermopile modules consist of a thermopile sensor or thermopile array with an integrated ASIC for signal conditioning. The ASIC amplifies the small sensor's voltage and provides either an analog or a digital output. In the case of an analog output, you receive the amplified sensor voltage value. In the case of a digital output, it is possible to select between voltage and temperature value.

All modules have an integrated linear temperature reference voltage. This voltage (in the analog case) or voltage value (in the digital case) can be obtained from a separate output channel.







HIS A-Series

Thermopile Integrated Sensor Modules for Gas Analysis and Temperature Measurement

The HIS Series devices include a thermopile sensor chip (optional TP1, TP1c, TP2, TP3) and an analog processing circuit in a TO-39 metal housing with 4 pins.

The sensor provides on analog outputs a high-accuracy amplification of the thermopile voltage with gain preset to 4300 or 2150 and an integrated temperature reference with a sensitivity of typically 15.5 mV/°C.

For gas detection, the sensors can be equipped with narrow band filters providing the gas specific center wavelength (CWL) and narrow half power bandwidth (HPBW).

For temperature measurements, we offer the standard filters F5.5 and F8-14 (athmospheric window).

Characteristics Sensor Chip

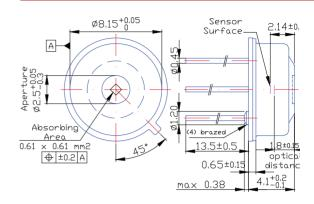
	TP1	TP1c	TP2	TP3	Unit
Element size	0.61 ²	0.76 ²	1.2 ²	2.1 ²	mm²
Time constant sensor chip	5	8	10	18	ms
Sensitivity ^{a)}	58	52	44	26	V/W
Resistance R _{TP} ^{b)}	86	75	84	88	kOhm
Voltage responsea)	22	30	63	115	Vmm²/W

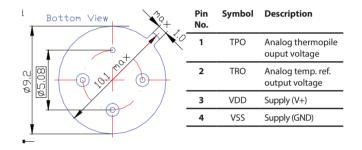
a) Without filter, T_{obi} = 100°C, DC b) At $T_{amb} = 25$ °C

Filter Options Gas Detection

Gas	REF	CO ₂	HC	со	NO
	F3.91/90	F4.26/180	F3.3/160	F4.64/180	F5.3/180
Filter (CWL/HPBW)		F4.30/110	F3.37/190		
(6112/111 511)		F4.43/60			

Dimensions and PIN-Configuration





Characteristics Module

	HIS Ax1	HIS Ax2	Unit
Supply voltage	5	2.7 5.5	V
Supply current	1	1	mA
Max. startup time after POR	0.5	0.5	S
PSRR	>40	>40	dB
Output voltage range	0.15 (V	V	
Zero input sensor signal	1.225	1.2	V
Sensor gain preset	5600	4300 or 2150	V/V
Temp. ref. voltagea)	1.225	1.5	V
Sensitivity temp. ref.	15	16	mV/°C
Field of view ^{b)}	>70	>70	۰
Operating temperature	-20 120	-20 120	°C
Storage temperature	-40 125	-40 125	°C

b) Depending on the thermopile chip element size

E.g.: HIS A22 F4.26/180 G4300

Ordering Information

HIS Heimann Integrated Sensor Module with analog outputs

Ax2 Standard cap, without optics (x=1,1c,2,3) Thermopile sensor chip

Fx Filter (x= standard filter options or customized)

Gain preset (x= 2150 or 4300) Gx

HEIMANN Sensor GmbH

Maria-Reiche-Str. 1 01109 Dresden, Germany

Customer Support Phone +49 6123 6050 30 +49 6123 6050 39





HIS E-Series

Thermopile Integrated Dual Sensor Modules for Gas Analysis

The HIS E222 is a two-channel thermopile sensor with integrated processing circuit providing high-accuracy amplification on analog voltage outputs. It comes in a 4 pin TO-39 housing. The sensor provides a wide operating range from 2.7 V to 5.5 V and -40°C to 120°C.

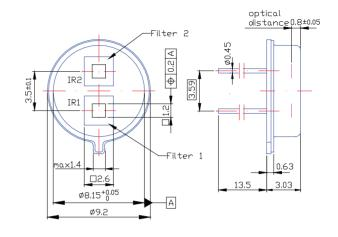
Heimann offers a large variety of filters for gas concentration measurements. Typically, one channel serves as reference where no gas absorption occurs. The other channel can be equipped with special filters providing the gas specific center wavelength (CWL) and very narrow half power bandwidth (HBPW).

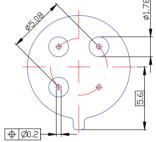
The gain factor can be preset to 4300 or 2150 on both thermopile channels.

Characteristics HIS F222 Unit Element size sensor chip 1.2^{2} mm² Time constant sensor chip 10 ms V/W Sensitivity^{a)} 44 V mm² / W Voltage response^{a)} 63 kOhm Resistance R, 84 ٧ Supply voltage 3 ... 5 mΑ **Supply current** 2 Max. start up time after POR 0.5 S **PSRR** >40 dB 0.15.. (VDD-0.15) V **Output voltage range** ٧ Zero input sensor signal 1.2 Sensor gain preset 4300 or 2150 V/V Field of view^b >70 °C **Operating temperature** -20 ... 120 Storage temperature -40 ... 125 °C

a) At T_{amb} = 25°C b) At 50% voltage response

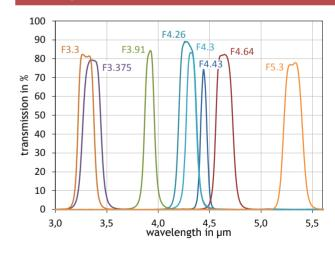
Dimensions and PIN-Configuration





Pin No.	Symbol	Description	
1	TPO1	Analog ouput voltage sensor 1	
2	TPO2	Analog ouput voltage sensor 2	
3	VDD	Supply (V+)	
4	VSS	Supply (GND)	

Filter Options



Gas	REF	CO ₂	HC	со	NO
	F3.91/90	F4.26/180	F3.3/160	F4.64/180	F5.3/180
Filter (CWL/HPBW)		F4.30/110	F3.37/190		
		F4.43/60			

Ordering Information

HIS Heimann Integrated Sensor Module

E222 Dual type with two sensor chips TP2 and analog IC F1 F2 Filter options (F1->IR1; F2->IR2; standard or customized)

Gain preset (x= 2150 or 4300)

E.g.: HIS E222 F3.91-90 F4.26-180 G4300





HCM C-Series

Single SMD Thermopile Module

The HCM C-Series includes a surface mountable thermopile module optimized for gas analysis. It comes in a leadless ceramic package with a small footprint of 3.8x3.8mm² and a low thickness of 1.45mm. The module comes with a thermopile chip and an integrated ASIC for high-accuracy amplification selectable at 4300 or 2150. The conditioned thermopile sensor voltage and an on-chip linear temperature reference voltage are provided at analog output pins.

The sensor can be equipped with a large variety of filters depending on the targeted application.

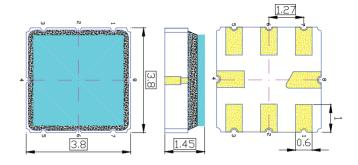
The module has a wide operating range from 2.7 V to 5 V and -40°C to 120°C.

Characteristics

	HCM C12	HCM C1c2	HCM C22	Unit
Element size	0.61 ²	0.76 ²	1.2 ²	mm²
Voltage responsea)	22	30	63	Vmm²/W
Sensitivity ^{a)}	58	52	44	V/W
Resistance R _{TP} ^{b)}	86	75	84	kOhm
T/C of sensitivity ^{b)}	0.02	0.02	0.02	% / K
Noise ^{b)}	38	35	37	nV / Hz ^{1/2}
Detectivity ^{a),b)}	0.9·10 ⁸	1.1·10 ⁸	1.4·10 ⁸	cm Hz ^½ /W
Time constant	5	8	10	ms
Temp. reference voltage ^{b)}		1.4		V
Sensitivity temp. reference		15.5		mV/°C
Sensor gain		4300 or 2150		V/V
Thermopile offset voltage ^{b)}		1.25		V
Field of view		120	·	0
Operating temperature		-20 120		°C
Storage temperature	-40 120 °C			

a) Without filter, $T_{obj} = 100$ °C, DC b) At $T_{amb} = 25$ °C

Dimensions and PIN-Configuration





Pin No.	Symbol	Description
1	GAIN	Gain factor 4300 (Internal pull up) Gain factor 2150 (VSS/GND on GAIN)
3	VDD	Supply voltage (positive)
4/8	VSS/GND	Ground (0V) / Supply voltage (negative)
6	TPO	Thermopile sensor output voltage
7	TRO	Analog temperature reference output voltage

Filter Types (General List)

Gas	CWL / nm	HPBW / nm	Filter
CH₄	3300	160	F3.30/160
НС	3375	190	F3.375/190
CO ₂	4260	180	F4.26/180
CO ₂	4300	110	F4.30/110
CO2	4430	60	F4.43/60
со	4640	180	F4.64/180
со	4640	90	F4.64/90
N ₂ O	4530	85	F4.53/85
NO	5300	180	F5.30/180
(Reference)	3910	90	F3.91/90

Ordering Information

HCM Heimann Ceramic SMD Module C Single channel SMD package

1, 1c, 2 Thermopile chip
 ASIC analog series
 Fx Application specific filter

E.g.: HCM C1c2 F4.26/180

HEIMANN Sensor GmbH

Maria-Reiche-Str. 1 01109 Dresden, Germany Customer Support
Phone +49 6123 6050 30
Fax +49 6123 6050 39

Internet





HCM E222-Series

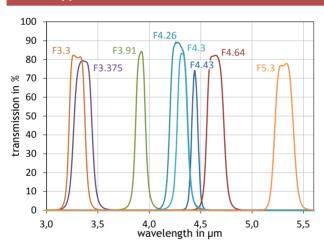
Dual Channel SMD Thermopile Module

The HCM E222-Series includes a surface mountable dual channel thermopile module optimized for gas analysis. It comes in a leadless ceramic package with a small footprint of 5x5mm² and a low thickness of 1.65mm. The module has two separate thermopile channels with integrated circuits for high-accuracy amplification preset to either 4300 or 2150. The conditioned thermopile sensor voltages and an on-chip linear temperature reference voltage are provided at analog output pins.

One channel typically serves as a reference while the other one can be equipped with filters for specific wavelengths to detect the gas of interest.

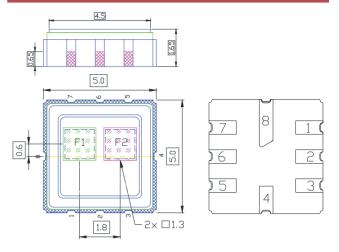
The module has a wide operating range from 2.7 V to 5 V and -40°C to 120°C.

Filter Types (General List)



Gas	CWL / nm	HPBW / nm	Filter
CH₄	3300	160	F3.30/160
нс	3375	190	F3.375/190
CO2	4260	180	F4.26/180
CO ₂	4300	110	F4.30/110
CO ₂	4430	60	F4.43/60
со	4640	180	F4.64/180
со	4640	90	F4.64/90
N ₂ O	4530	85	F4.53/85
NO	5300	180	F5.30/180
(Reference)	3910	90	F3.91/90

Dimensions and PIN-Configuration



Pin No.	Symbol	Description	
1	TPO1	Output thermopile channel F1 Gain 4300 or 2150 by factory	
2	VDD	Supply voltage	
4/8	VSS/GND	Ground (0V)	
3	TRO	Linear temperature reference voltage	
5	TPO2	Output thermopile channel F2 Gain 4300 or 2150 by factory	

Characteristics

	E222	Unit
Number of channels	2	
Element size	1.2 ²	mm²
Voltage response ^{a)}	63	Vmm²/W
Sensitivity ^{a)}	44	V/W
Resistance R _{TP} ^{b)}	84	kOhm
TC of sensitivity ^{b)}	0.02	% / K
Noise ^{b)}	37	nV / Hz ^{1/2}
Detectivity ^{a),b)}	1.4·10 ⁸	cm Hz½/W
Time constant	10	ms
Temp. reference voltage ^{b)}	1.4	V
Sensitivity temp. reference	15.5	mV/°C
Sensor gain	4300 or 2150	V/V
Thermopile offset voltage ^{b)}	1.25	V
Field of view	120	0
Operating temperature	-20 120	°C
Storage temperature	-40 120	°C

a) Without filter, T_{obj} = 100°C, DC b) At T_{obj} = 25°C

Ordering Information

HCM Heimann Ceramic SMD Module

E Dual channel

22 Thermopile chip 2xTP2

2 ASIC analog series

F1, F2 Filter 1 (reference), filter 2 (gas)
Gx Sensor gain preset G2150 or G4300

HEIMANN Sensor GmbH

Maria-Reiche-Str. 1 01109 Dresden, Germany **Customer Support**

Phone +49 6123 6050 30 Fax +49 6123 6050 39

Internet

E.g.: HCM E222 F3.91/90 F4.26/180 G4300







HID L-Series

Thermopile Digital Modules with Lens Optics

The HID L-Series combines a thermopile sensor chip and ASIC in a small TO-39 metal housing with 4 leads for remote temperature measurements. With an additional optical lens, the sensor facilitates a narrow field of view of 10° at 10% energy points. With an optional lens shade (LS), the field of view can additionally be reduced. This results in a smaller measurement spot with higher signal ratio to ensure improved temperature measurement accuracy.

The module provides a computed temperature output with a temperature resolution of <0.1°C either via a digital SMBus interface or by means of PWM, which can easily be converted into an analog voltage. Optional temperature gradient compensation improves thermal shock resistance and ensures high accuracy over a wide sensor and object temperature range.

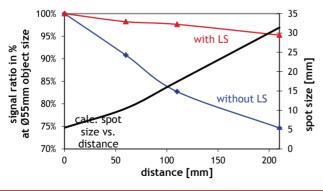
The sensor can be equipped with several optional features like mentioned lens shade (LS), temperature gradient compensation (TC) or custom filters.

Characteristics

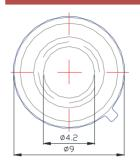
	L14 FL5.5 T382	L15 FL5.5 T382	Unit
Supply voltage	5	3	V
Supply current		1	mA
Start up time after POR	150		ms
Object temp. range	-40 382		°C
Refresh rate ASICa)	100		ms
Field of view 50% energy	6		degree
Field of view 5% energy	10		degree
Operating temperature	-20 120		°C
Storage temperature	-40 .	125	°C

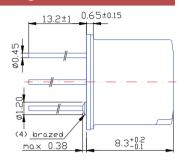
a) Temperature output

Signal Ratio vs. Distance

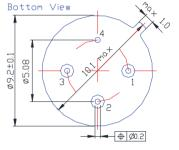


Dimensions and PIN-Configuration

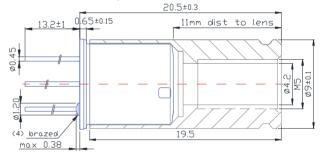




Pin No.	Symbol	Description
1	SCL	Serial Clock
2	SDA/ PWM	Serial Data or PWM output
3	VDD	Supply (V+)
4	VSS	Supply (GND)



With lens shade (LS) option:



Temperature Performance

HID L14 FL5.5 T200

HID L15 FL5.5 T380 LS

HID L15 FL5.5 PWM 20/100

		Sensor (Ambient) Temperature [°C]				
		-40 20	20 60	60 100	100 125	
[]	-40 40	±3°C	±2°C	±3°C	±4°C	٠,
) a	40 100	±2°C	±1°C	±1.5°C	±2.5°C	Icy [
atur	100 150	±3°C	±2°C	±2.5°C	±3°C	cura
nper	150 180	±4°C	±2°C	±2.5°C	±3.5°C	e Ac
: Ter	180 240	±5°C	±3°C	±3°C	±4°C	atur
Object Temperature [°C]	240 300	±5°C	±4°C	±4°C	±5°C	Temperature Accuracy [°C]
10	300 382	±6°C	±5°C	±5°C	±6°C	Ter

Ordering Information

HID Heimann Integrated Digital Module L1 Lens type with Sensor Chip TP1 x ASIC supply voltage: $x=4 \rightarrow 5V$, $x=5 \rightarrow 3V$

FL5.5 Lens focal length

LS, TC, PWM Optional features: lens shade (LS), Temperature gradient compensation (TC), pulse width modulated output, from T1 to T2 (PWM)

E.g.:

HEIMANN Sensor GmbH

Maria-Reiche-Str. 1 01109 Dresden, Germany **Customer Support**

Phone +49 6123 6050 30 Fax +49 6123 6050 39

Internet





HID A-Series

Thermopile Digital Modules

The HID A-Series combines a thermopile sensor chip and ASIC in a small TO-39 metal housing with 4 leads for remote temperature measurements.

This sensor facilitates a wide field of view of 70° with the small TP1 thermopile sensor chip and 100° with the bigger TP2 chip.

The module provides a computed temperature output with a temperature resolution of <0.1°C either via a digital SMBus interface or by means of PWM, which can easily be converted into an analog voltage. Optional temperature gradient compensation improves thermal shock resistance and provides high accuracy over a wide sensor and object temperature range. The sensor can be equipped with custom filters or with external apertures to reduce the field

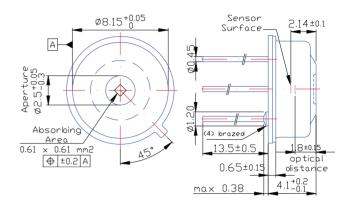
For special requests, please contact Heimann Sensor customer support.

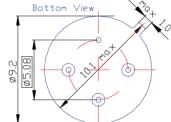
Characteristics

	A1x	A2x	Unit
Supply voltage	3 (or 5	V
Supply current		1	mA
Start up time after POR	150		ms
Object temp. range	-40 382		°C
Refresh rate ASICa)	100		ms
Field of view 50% energy	70	100	degree
Operating temperature	-20 120		°C
Storage temperature	-40 125		°C

a) Temperature output without TC

Dimensions and PIN-Configuration





,	Pin No.	Symbol	Description
	1	SCL	Serial Clock
	2	SDA/ PWM	Serial Data or PWM output
	3	VDD	Supply (V+)
	4	VSS	Supply (GND)

Temperature Performance

		Sensor (Ambient) Temperature [°C]				
		-40 20	20 60	60 100	100 125	
[]	-40 40	±3°C	±2°C	±3°C	±4°C	°CJ
] ə	40 100	±2°C	±1°C	±1.5°C	±2.5°C	icy [
Object Temperature [°C]	100 150	±3°C	±2°C	±2.5°C	±3°C	Accuracy [°C]
nper	150 180	±4°C	±2°C	±2.5°C	±3.5°C	
t Ter	180 240	±5°C	±3°C	±3°C	±4°C	Temperature
ojeci	240 300	±5°C	±4°C	±4°C	±5°C	преі
ō	300 382	±6°C	±5°C	±5°C	±6°C	Tei

Ordering Information

HID Heimann Integrated Digital Module Standard type without lens Α

Sensor Chip (TP1, TP2) 1, 2

ASIC supply voltage: $x=4 \rightarrow 5V$, $x=5 \rightarrow 3V$ х

Fx Filter type (F5.5, F8-14)

Tx Temperature measurement range (max. T380)

TC, PWM Optional features: Temperature gradient compensation (TC), pulse width modulated output, from T1 to T2 (PWM)

E.g.:

HID A15 F8-14 T380

HID A25 F5.5 PWM 20/100

HID A15 TC T380

HEIMANN Sensor GmbH Maria-Reiche-Str. 1

Customer Support Phone +49 6123 6050 30 01109 Dresden, Germany Fax +49 6123 6050 39





HIM Series

Thermopile Integrated Modules for Gas Analysis and Temperature Measurement

The HIM Series includes a thermopile sensor chip (optional TP1, TP1c or TP2) and an analog processing circuit in a small TO-46 metal housing with 4 pins.

The sensor provides at analog outputs the amplified thermopile voltage and an integrated temperature reference. The gain of the high-accuracy amplifier is preset to 4300 or 2150. The sensitivity of the temperature reference is typically 15.5mV/°C.

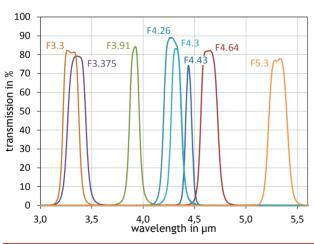
For gas detection, the sensors can be equipped with narrow band filters with gas specific center wavelength (CWL) and small half power bandwidth (HPBW).

Characteristics					
	TP1	TP1c	TP2	Unit	
Element size	0.61 ²	0.76 ²	1.2 ²	mm²	
Time constant sensor chip	5	10	10	ms	
Sensitivity ^{a)}	58	52	44	V/W	
Resistance R _{TP} ^{b)}	86	75	84	kOhm	
Voltage responsea)	22	30	63	Vmm²/W	
Field of view	70	80	100	0	

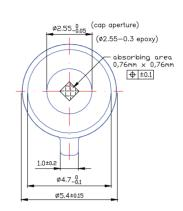
a) Without filter, T_{obj} = 100°C, DC b) At T_{amb} = 25°C

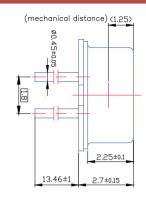
Filter Options Gas Detection

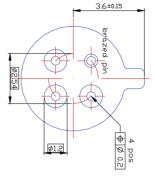
Gas	REF	CO ₂	HC	со	NO
	F3.91/90	F4.26/180	F3.3/160	F4.64/180	F5.3/180
Filter (CWL/HPBW)		F4.30/110	F3.37/190		
(0112,111211,		F4.43/60			



Dimensions and PIN-Configuration







Pin No.	Symbol	Description
1	VDD	Supply (V+)
2	TPO	Analog thermopile output voltage
3	TRO	Analog temp. ref. output voltage
4	VSS	Supply (GND)

Characteristics Module

	HIM Jx2	Unit
Supply voltage	3 5	V
Supply current	1	mA
Max. startup time after POR	0.5	S
PSRR	>40	dB
Output voltage range	0.15 (VDD-0.15)	V
Zero input sensor signal	1.25	V
Sensor gain preset	4300 or 2150	V/V
Temp. ref. voltagea)	1.45	V
Sensitivity temp. ref.	15.5	mV/°C
Field of view ^{b)}	>70	٥
Operating temperature	-20 120	°C
Storage temperature	-40 125	°C

a) Tamb = 25°C

b) Depending on the thermopile chip element size

Ordering Information

HIM Heimann Integrated Module with analog outputs

J Standard type without optics
1, 1c, 2 Sensor Chip (TP1, TP1c, TP2)
Fx Filter type (F5.5, F8-14, F4.26/180)
Gx Gain preset (G= 2150 or 4300)

.g.: HIM J1C2 F4.26/180 G2150 (gas detection) HIM J12 F8-14 (temperature sensing)

HEIMANN Sensor GmbH

Maria-Reiche-Str. 1 01109 Dresden, Germany Customer Support
Phone +49 6123 6050 30
Fax +49 6123 6050 39

Internet





HMM M-Series

Digital Miniature Modules for Temperature Measurements

The HMM-Series includes Heimann Sensor's smallest thermopile sensor chip and sensor signal conditioning IC in a tiny TO-46 metal housing with 4 leads for remote temperature measurements. It allows computed object temperature or digitized raw voltage readout in SMBus compatible operation with an output range from -5°C to 115°C.

In PWM mode, the temperature output range can be defined with respect to the desired temperature resolution In SMBus compatible operation, the temperature resolution is <0.1°C and the sensor ensures high accuracy over a wide sensor and object temperature range.

The M-package comes with an integrated optical lens which provides a 4:1 distance-to-spot-ratio for smaller measurement spots or larger measurement distances.

Temperature Performance

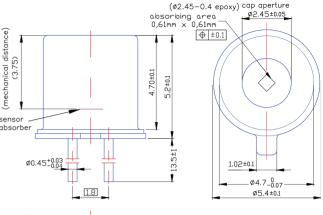
		Sensor (Am	bient) Tempe	rature [°C]	
		-40 0	0 40	40 85	
re [°C]	-30 0	±3.5°C	±2.5°C	±3°C	acy [°C]
Object Temperature [°C]	0 60	±2.5°C	±1.5°C	±2°C	Temperature Accuracy [°C]
Object	60 115	±3°C	±2°C	±2.5°C	Tempera

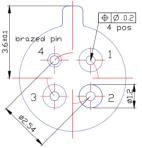


Ó

incident angle in degree

Dimensions





PIN-Configuration

Pin No.	Pin No. Symbol Description	
1 SDA/PWM Serial Data or PV		Serial Data or PWM output
2	VDD	Supply (V+)
3	SCL	Serial Clock
4	VSS	Supply (GND)

Parameters Module

	HMM M13	Unit
Supply voltage	3	V
Supply current	1.4	mA
Start up time after POR	150	ms
Object temp. range	-5 115	°C
Refresh rate ASIC	100	ms
Operating temperature	-40 85	°C
Storage temperature	-40 125	°C

-20

Field of View

0_10

30

20

Internet





HMM J-Series / N-Series

Digital Miniature Modules for Temperature Measurements

The HMM-Series includes Heimann Sensor's smallest thermopile sensor chip and sensor signal conditioning IC in a tiny TO-46 metal housing with 4 leads for remote temperature measurements. It allows computed object temperature or digitized raw voltage readout in SMBus compatible operation with an output range from -5°C to 115°C.

In PWM mode, the temperature output range can be defined with respect to the desired temperature resolution In SMBus compatible operation, the temperature resolution is <0.1°C and the sensor ensures high accuracy over a wide sensor and object temperature range.

The J-package type comes with a standard cap opening of 2.55mm. The N type has a reduced cap opening of 1.55mm resulting in a smaller field of view of 80°.

Temperature Performance

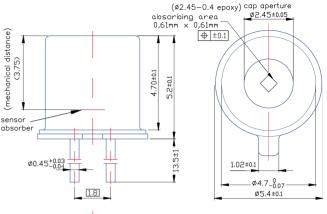
		Sensor (Am	bient) Tempe	rature [°C]	
		-40 0	0 40	40 85	
re [°C]	-30 0	±3.5°C	±2.5°C	±3°C	acy [°C]
Object Temperature [°C]	060	±2.5°C	±1.5°C	±2°C	Temperature Accuracy [°C]
Object	60 115	±3°C	±2°C	±2.5°C	Tempera

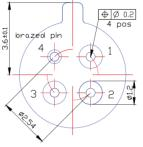
Characteristics Module

	TP1	TP1c	TP2	Unit
Element size	0.61 ²	0.76 ²	1.2 ²	mm²
Time constant sensor chip	5	8	10	ms
Sensitivity ^{a)}	58	52	44	V/W
Voltage responsea)	22	30	63	V mm ² /W
Resistance R _{TP} ^{b)}	86	75	84	kOhm

a) Without filter, $T_{obj} = 100$ °C, DC b) At $T_{amb} = 25$ °C

Dimensions





PIN-Configuration

Pin No.	Symbol	Description
1	SDA/PWM	Serial Data or PWM output
2	VDD	Supply (V+)
3	SCL	Serial Clock
4	VSS	Supply (GND)

Parameters Module

	HMM J13 / N13	Unit
Supply voltage	3	V
Supply current	1.4	mA
Start up time after POR	150	ms
Object temp. range	-15 115	°C
Refresh rate ASIC	100	ms
Field of view 50% energy	100 / 80	٥
Operating temperature	-40 85	°C
Storage temperature	-40 125	°C

Internet

APPLICATION NOTES

- NDIR Measurements
- Infrared Measurements

Rev.1: 2013.10.02, Hu, MaS



Intro

Heimann Sensor components are exceptionally suitable to measure the concentration of several gases by NDIR method. Steady improvements on existing products as well as constantly developing innovations, puts us in the position of being able to provide best support to all our customers. This note gives an overview on the physics, available components and the principles of measurement.

Physics

The nondispersive infrared (NDIR) gas detection is based on the absorption of infrared radiation, which is shown by many polyatomic or heterodimer diatomic gases. For example CO₂ gas absorbs IR radiation at 4.26µm wavelength. The detected radiation intensity at this wavelength decreases if the concentration of CO₂ increases between source and detector. The extent of absorption mainly depends on the absolute number of CO₂-molecules between radiation source and detector. Accordingly the given concentration for a measured intensity is a function of the cell length and the gas density.

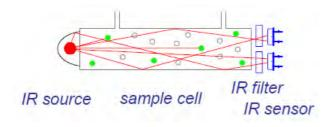
The law of Lambert and Beer describes the transmitted intensity I in relation to the initial intensity I₀, where k is a specific absorption coefficient, c is the concentration and s is the absorption path length:

$$I = I_0 \cdot e^{-k \cdot c \cdot s} \tag{1}$$

Note: In equation (1) the concentration c refers to the volume, not to the total number of molecules. As the gas density is a function of the given pressure, the concentration in ppm is also pressure dependent.

Basic Set-Up

The basic set-up consists of an IR-source, the gas cell, an IR filter matching the absorption line of interest and the IR-Sensor (see Figure 1).



example set-up with dual channel fig. 1 sensor

Optics to focus the radiation can be integrated, as well as measures to increase the reflecting ratio on inner walls. The gas cell must ensure access to free flowing gas, but it is not strictly recommended to have a single path. A design increasing the path length by folding the rays is also possible.

Rev.1: 2013.10.02, Hu, MaS



Sensor Components

Main part of the set-up is the sensor with integrated optical filter(s). A single sensor could be used as well as a dual-channel sensor to manage source variations and minimize aging effects.

Also available are 4-channel-sensors for multi-gas-detection (see figure 2). The different channels vary in the use of diverse filters, according to the specific absorbing wavelength of the gases to be detected. One channel without sensitivity to any of the gases can be used as reference.




fig. 2 Dual and 4-channel Sensor HTS E21 and HTS Q21

Thermopile infrared sensors create a voltage signal (U) proportional to the received radiation. The signal is generated by a difference of temperature of the object (T_{Object}) and the sensors own temperature (T_{amb}). Equation (3) describes the basic function, where K is an apparatus constant and the exponent n depends on the actual filter characteristics. n reaches a theoretically maximum of n=4 for a perfect "black" characteristic and unlimited wavelength.

$$U = K \cdot (T_{\text{Object}}^{n} - T_{\text{amb}}^{n}) \tag{2}$$

All multichannel sensors tend to crosstalk effects, where sensor chips might receive radiation passing through a different close-by filter. To avoid these effects all Heimann multichannel sensors are equipped with an optical barrier working as crosstalk suppression.

The following table gives an overview for the many different detector options available from Heimann Sensor.

type	size	TP Chip	channels	integrated amplifier	output
HMS J21 F1	TO46	TP2	1	N	analog
HTS A21 F1	TO39	TP2	1	N	analog
HTS E21 F1/F2	TO39	TP2	2	N	analog
HTS Q21 F1/F2/F3/F4	TO39	TP2	4	N	analog
HIM J1C2 F1 G4300	TO46	TP1C	1	Υ	analog
HIS A22 F1 G4300	TO39	TP2	1	Υ	analog
HID A2x F1 G100	TO39	TP2	1	Υ	digital
HIS E222 F1 F2 G4300	TO39	TP2	2	Υ	analog
HID E22x F1 F2 G100	TO39	TP2	2	Y	digital
HCS C21 F1	SMD3.8x3.8	TP2	1	N	analog
HCM C1C2 F1	SMD3.8x3.8	TP1C	1	Y	analog
Plus many different highest detectivity pyroelectric sensors	TO39 TO8	various element sizes	1, 2, 4	voltage mode	analog

Note: F1 to F4: filter matching infrared absorption lines of specific gases or reference filter (recommended filters in below list)

Rev.1: 2013.10.02, Hu, MaS



Optical Filters

The following filter specifications are available at Heimann Sensor.

Gas	CWL /nm	Tol /%	Tol /nm	HPBW /nm	HPBW Tol /nm
CH₄	3300	±1	±33	160	±20
HC	3375	±1	±34	190	±20
CO ₂	4260	±1	±43	180	±20
CO ₂	4270	±1	±43	90	±20
CO ₂	4430	±1	±44	60	±10
CO	4640	±1	±46	180	±20
Ref	3910	±1	±39	90	±20

Further filters can be sourced on demand if the customer provides the specification in terms of center wavelength, half power bandwidth and blocking.

If Heimann Sensor is asked to do the dicing of consigned filter material, we need to know about the substrate material so that we can calculate the dicing cost. The preferred thickness is 0.5 mm. If a customer wants to consign diced filter windows, first we need to agree on the appropriate window specification.

The filter transmission curves will vary with temperature and angle of incidence. If the angle deviates from normal condition, the filter shifts to shorter wavelength. Equation (3) describes this dependency.

$$\lambda_{\Theta} = \lambda_0 \cdot \frac{\sqrt{n^2 - \sin^2 \Theta}}{n} \tag{3}$$

with λ_0 being the specific wavelength, n the index of refraction and Θ being the angle of incidence.

Sources

Besides infrared sensors Heimann Sensor offers infrared lamps and infrared radiation sources to be used together with our detectors in NDIR gas detection.

The infrared lamps HSL 5/115, HSL 5/60 or HSL 5/115/S are low cost and reliable IR sources with a long lifetime. They can be used for wavelengths up to approximately 4.5 µm and they can be operated in DC or AC mode. Typical operating conditions are 5 V and 115 mA respectively 60 mA. The version "S" has the leads fixed in a small socket.

The infrared sources are micro-machined thermal infrared emitters that allow fast electrical modulation for wavelengths range up to 16 µm. A patented technology enables manufacturing of sources with true black body characteristics and very high emissivity combined with low power consumption and long life time. The sources are available with and without a concentrating reflector mirror. The standard version comes without window in a TO39 package.

IR sources in TO46 or even micro TO packages are also available.



Rev.1: 2013.10.02, Hu, MaS



Measurement Method

To make sure to process only source data, the emission of the source should be pulsed, generating time based sequences with a well defined frequency. To avoid thermal drifts, time of emission should be short to ensure a sufficient cool down time. Figures 3&4 show an example: a pulse sequence of 8 pulses, 140 ms/pulse at 1.33 Hz of the source and the corresponding received radiation of the sensor.

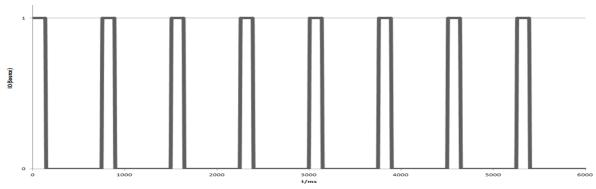


fig. 3 Pulse sequence of the source

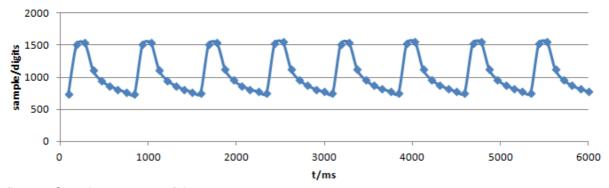
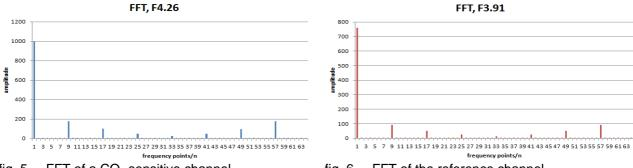


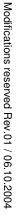
fig. 4 Sample sequence of the sensor

Reference channel and gas-sensitive channels can be recorded simultaneously. Data could be frequency-analyzed with an FFT (fig. 5&6).



ig. 5 FFT of a CO₂ sensitive channel fig. 6 FFT of the reference channel

In general there are two possible ways to evaluate the data. Either do take the quotient or the difference of gas sensitive and reference channel.







Infrared Measurement

Application Notes

Every object emits electromagnetic radiation, which wavelength spectrum is dependent on its temperature. For an object without "color", which means that no wavelength is selectively emitted or absorbed, the radiation spectrum is completely determined by the temperature alone. In this case, the total radiation power P_{obj} emitted by an object of temperature T_{obj} can be expressed as

$$P_{obj} = \delta * \epsilon * (T_{obj})^4$$

with s being the Stefan-Boltzmann constant and e the so-called emission factor (or emissivity) of the object. In the ideal case e has the value 1 (black body). For many substances the emission factor lies in the range between 0.85 to 0.95. The above equation is called the Stefan-Boltzmann law. It integrates the total quantity of radiation over all wavelength.

The net power P_{rad} received by the thermopile is related to the object temperature T_{obj} and to the temperature of the thermopile chip itself. This value is generally referred as T_{amb} , the ambient temperature.

Therefore the total heat power Prad received from the object at temperature T_{obi} is given to

$$P_{rad} = K * (\epsilon_{obi} * T_{obi} * - \epsilon_{abs} * T_{amb} *)$$

 $P_{\text{rad}} = K * (\epsilon_{\text{obj}} * T_{\text{obj}} {}^4 - \epsilon_{\text{abs}} * T_{\text{amb}} {}^4)$ The empirical factor K is a constant device factor.

The thermopile sensor delivers an output signal proportional to the heat flux. The heat balance equation is the basis of any quantitative temperature measurement (S -> voltage sensitivity).

$$U_{TP} = S * P_{rad} = S * K * (\epsilon_{obj} * T_{obj} * - \epsilon_{abs} * T_{amb} *)$$

 $U_{TP} = S * P_{rad} = S * K * (\epsilon_{obj} * T_{obj} {}^4 - \epsilon_{abs} * T_{amb} {}^4)$ It describes that the output voltage is a function of the object and the ambient temperature. For a fixed ambient, the theoretical output voltage of the thermopile chip is proportional to T_{obi}^4 . The T⁴-dependence is only valid, if the sensor senses the whole electromagnetic spectrum with the same sensitivity.

Since in all practical situations the thermopile sensor never senses over all wavelengths with the same sensitivity, the pure T⁴-dependence will rarely be seen. The real dependency can be better described by a polynomial regression of many polynomial factors and coefficients. The output voltage also varies with the ambient temperature. Any IR temperate measurement system needs therefore to compensate this effect.

There are two possible ways to realize the ambient temperature compensation of the output signal. The analog way by employing an analog circuit. The circuit is designed in a way, that a voltage is generated, which matches exactly the loss or gain in output voltage due to any ambient temperature change.

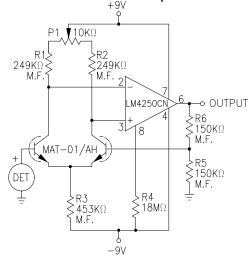
For high accuracy applications a digital (numerical) calculation method is needed. In this case, the two signals, thermopile voltage and temperature reference signal are derived separately and fed into a microcontroller system, where the necessary calculations are made. The ambient temperature compensation can be performed using look-up tables or polynomial regression equations as a function of the ambient temperature, thermopile output and as result the object temperature. The calculation is related to a defined emissivity. The emissivity variation can be considered by a factor.

Example Amplifier Circuits

Common Amplifier

R1 R3 150Ω C1 R2 150ΚΩ DUTPUT C2 C2 C2 C001μF

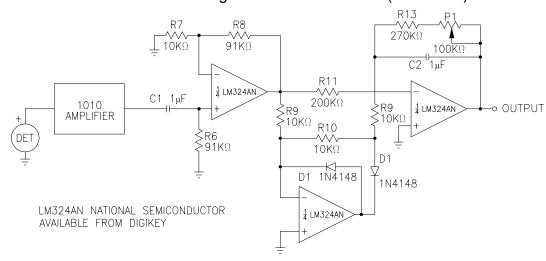
Micro Power Amplifier



LM4250CN NATIONAL SEMICONDUCTOR AVAILABLE FROM DIGIKEY
R2 IS SELECTED TO MATCH DETECTOR RESISTANCE

MAT-01/AH ANALOG DEVICES AVAILABLE FROM NEWARK ELECTRONICS LM4250CN NATIONAL SEMICONDUCTOR AVAILABLE FROM DIGIKEY M.F. = METAL FILM RESISTOR

Modulated Signal Rectifier For 10Hz (Full Wave)



Equivalent Circuit Single Element Thermopile Detector

